

## **Cambridge International Examinations** Cambridge International General Certificate of Secondary Education

CANDIDATE NAME		
CENTRE NUMBER		CANDIDATE NUMBER
ADDITIONAL MATHEMATICS		0606/11
Paper 1		October/November 2016
		2 hours
Candidates answer on the Question Paper.		
ADDITIONAL Paper 1 Candidates an Additional Mate	erials: Electronic calculator	

# **READ THESE INSTRUCTIONS FIRST**

Write your Centre number, candidate number and name on all the work you hand in.

Write in dark blue or black pen.

You may use an HB pencil for any diagrams or graphs. Do not use staples, paper clips, glue or correction fluid. DO NOT WRITE IN ANY BARCODES.

Answer all the questions.

Give non-exact numerical answers correct to 3 significant figures, or 1 decimal place in the case of angles in degrees, unless a different level of accuracy is specified in the question. The use of an electronic calculator is expected, where appropriate. You are reminded of the need for clear presentation in your answers.

At the end of the examination, fasten all your work securely together. The number of marks is given in brackets [] at the end of each question or part question. The total number of marks for this paper is 80.

This document consists of 16 printed pages.



## Mathematical Formulae

#### 1. ALGEBRA

Quadratic Equation

For the equation  $ax^2 + bx + c = 0$ ,

$$x = \frac{-b \pm \sqrt{b^2 - 4ac}}{2a} \; .$$

Binomial Theorem

$$(a+b)^n = a^n + \binom{n}{1}a^{n-1}b + \binom{n}{2}a^{n-2}b^2 + \dots + \binom{n}{r}a^{n-r}b^r + \dots + b^n,$$
  
where *n* is a positive integer and  $\binom{n}{r} = \frac{n!}{(n-r)!r!}$ .

### **2. TRIGONOMETRY**

Identities

$$\sin^2 A + \cos^2 A = 1$$
$$\sec^2 A = 1 + \tan^2 A$$
$$\csc^2 A = 1 + \cot^2 A$$

Formulae for  $\triangle ABC$ 

$$\frac{a}{\sin A} = \frac{b}{\sin B} = \frac{c}{\sin C}$$
$$a^2 = b^2 + c^2 - 2bc \cos A$$
$$\Delta = \frac{1}{2} bc \sin A$$

https://xtremepape.rs/

1 (a) Sets  $\mathcal{C}$ , A and B are such that

$$n(\mathscr{E}) = 26$$
,  $n(A \cap B') = 7$ ,  $n(A \cap B) = 3$  and  $n(B) = 15$ .

Using a Venn diagram, or otherwise, find

(i) 
$$n(A)$$
, [1]

- (ii)  $n(A \cup B)$ , [1]
- (iii)  $n(A \cup B)'$ . [1]
- (b) It is given that  $\mathscr{C} = \{x : 0 \le x \le 30\}$ ,  $P = \{$ multiples of 5 $\}$ ,  $Q = \{$ multiples of 6 $\}$  and  $R = \{$ multiples of 2 $\}$ . Use set notation to complete the following statements.
  - (i) Q ..... R, [1]
  - (ii)  $P \cap Q = \dots$  [1]

2 Given that  $\frac{p^{\frac{1}{3}}q^{-\frac{1}{2}}r^{\frac{3}{2}}}{p^{-\frac{2}{3}}\sqrt{(qr)^5}} = p^a q^b r^c$ , find the value of each of the integers *a*, *b* and *c*. [3]

3 By using the substitution  $y = \log_3 x$ , or otherwise, find the values of x for which

$$3(\log_3 x)^2 + \log_3 x^5 - \log_3 9 = 0.$$
 [6]

4 (i) Find the first 3 terms in the expansion of 
$$\left(2x^2 - \frac{1}{3x}\right)^5$$
, in descending powers of x. [3]

(ii) Hence find the coefficient of 
$$x^7$$
 in the expansion of  $\left(3 + \frac{1}{x^3}\right)\left(2x^2 - \frac{1}{3x}\right)^5$ . [2]

5 (i) Find the equation of the normal to the curve  $y = \frac{1}{2}\ln(3x+2)$  at the point *P* where  $x = -\frac{1}{3}$ . [4]

6

The normal to the curve at the point *P* intersects the *y*-axis at the point *Q*. The curve  $y = \frac{1}{2} \ln(3x+2)$  intersects the *y*-axis at the point *R*.

[3]

(ii) Find the area of the triangle *PQR*.

6 (a) Matrices X, Y and Z are such that

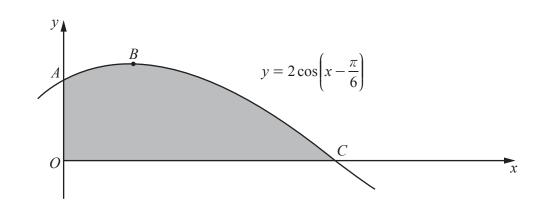
$$\mathbf{X} = \begin{pmatrix} 2 & 3 \\ 4 & -1 \\ 6 & 5 \end{pmatrix}, \ \mathbf{Y} = \begin{pmatrix} 1 & -1 & 0 \end{pmatrix} \text{ and } \mathbf{Z} = \begin{pmatrix} 0 & -1 \\ 5 & 3 \end{pmatrix}.$$

Write down all the matrix products which are possible using any two of these matrices. Do not evaluate these products. [2]

(b) Matrices A, B and C are such that  $\mathbf{A} = \begin{pmatrix} 2 & -1 \\ 4 & 7 \end{pmatrix}$ ,  $\mathbf{B} = \begin{pmatrix} -4 & 2 \\ 10 & 4 \end{pmatrix}$  and  $\mathbf{AC} = \mathbf{B}$ . (i) Find  $\mathbf{A}^{-1}$ .

(ii) Hence find C.

[3]



The diagram shows part of the graph of  $y = 2\cos\left(x - \frac{\pi}{6}\right)$ . The graph intersects the *y*-axis at the point *A*, has a maximum point at *B* and intersects the *x*-axis at the point *C*.

(i) Find the coordinates of A.

[1]

(ii) Find the coordinates of *B*.

[2]

(iii) Find the coordinates of *C*.

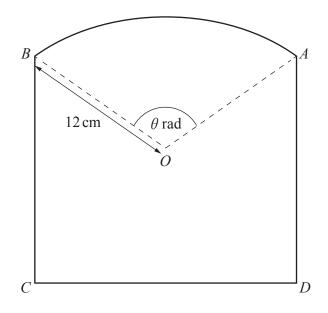
(iv) Find 
$$\int 2\cos\left(x-\frac{\pi}{6}\right)dx$$
.

(v) Hence find the area of the shaded region.

[2]

[2]

[1]



The diagram shows a sector *AOB* of the circle, centre *O*, radius 12 cm, together with points *C* and *D* such that *ABCD* is a rectangle. The angle *AOB* is  $\theta$  radians and the perimeter of the sector *AOB* is 47 cm.

(i) Show that  $\theta = 1.92$  radians correct to 2 decimal places.

[2]

(ii) Find the length of *CD*.

[2]

(iii) Given that the total area of the shape is  $425 \text{ cm}^2$ , find the length of *AD*.

[5]

# 9 Do not use a calculator in this question.

The polynomial p(x) is  $ax^3 - 4x^2 + bx + 18$ . It is given that p(x) and p'(x) are both divisible by 2x - 3.

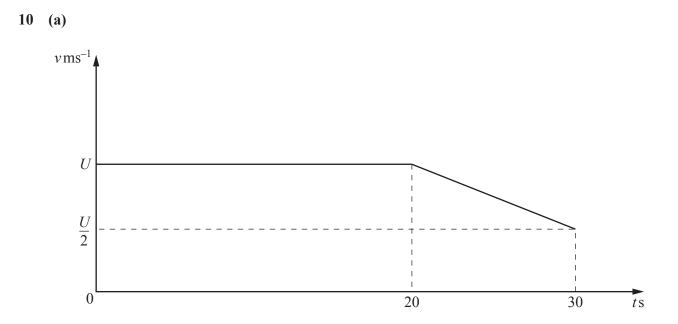
[4]

(i) Show that a = 4 and find the value of b.

(ii) Using the values of a and b from part (i), factorise p(x) completely. [2]

https://xtremepape.rs/

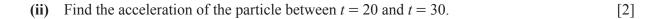
(iii) Hence find the values of x for which p(x) = x + 2.



The diagram shows part of the velocity-time graph for a particle, moving at  $v \,\mathrm{ms}^{-1}$  in a straight line, *t* s after passing through a fixed point. The particle travels at  $U \,\mathrm{ms}^{-1}$  for 20 s and then decelerates uniformly for 10 s to a velocity of  $\frac{U}{2} \,\mathrm{ms}^{-1}$ . In this 30 s interval, the particle travels 165 m.

(i) Find the value of U.

[3]



© UCLES 2016

(b) A particle *P* travels in a straight line such that, *t*'s after passing through a fixed point *O*, its velocity,  $v \,\mathrm{ms}^{-1}$ , is given by  $v = \left(e^{\frac{t^2}{8}} - 4\right)^3$ . (i) Find the speed of *P* at *O*.

(ii) Find the value of t for which P is instantaneously at rest. [2]

(iii) Find the acceleration of P when t = 1.

Question 11 is printed on the next page.

[1]

[4]

- 11 The variables x and y are such that when  $\ln y$  is plotted against x, a straight line graph is obtained. This line passes through the points x = 4,  $\ln y = 0.20$  and x = 12,  $\ln y = 0.08$ .
  - (i) Given that  $y = Ab^x$ , find the value of A and of b.

[5]

(ii) Find the value of y when x = 6.

(iii) Find the value of x when y = 1.1.

Cambridge International Examinations is part of the Cambridge Assessment Group. Cambridge Assessment is the brand name of University of Cambridge Local Examinations Syndicate (UCLES), which is itself a department of the University of Cambridge.

© UCLES 2016

[2]

[2]

Permission to reproduce items where third-party owned material protected by copyright is included has been sought and cleared where possible. Every reasonable effort has been made by the publisher (UCLES) to trace copyright holders, but if any items requiring clearance have unwittingly been included, the publisher will be pleased to make amends at the earliest possible opportunity.

To avoid the issue of disclosure of answer-related information to candidates, all copyright acknowledgements are reproduced online in the Cambridge International Examinations Copyright Acknowledgements Booklet. This is produced for each series of examinations and is freely available to download at www.cie.org.uk after the live examination series.